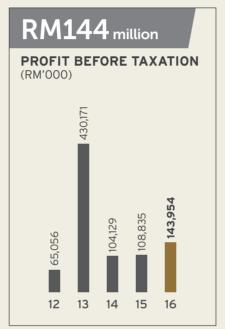
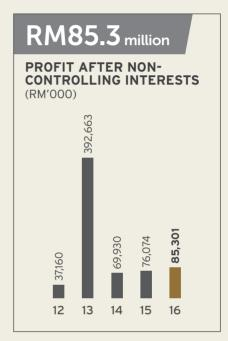
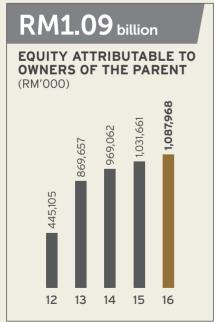
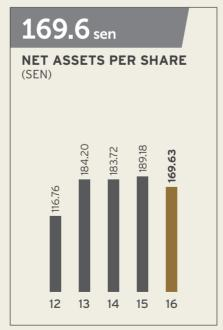
GROUP FINANCIAL HIGHLIGHTS



























GROUP FINANCIAL HIGHLIGHTS (CONT'D)

FINANCIAL YEAR ENDED 31 DECEMBER

		2012	2013	2014	2015	2016
Revenue	(RM'000)	531,820 #	548,396 #	668,265	680,296	993,619
Profit Before Taxation Profit After Non-controlling	(RM'000)	65,056 #	430,171 #	104,129	108,835	143,954
interests	(RM'000)	37,160 #	392,663 #	69,930	76,074	85,301
Paid-up Share Capital Equity Attributable to Owners	(RM'000)	386,553	479,651	538,298	551,437	641,424
of the Parent	(RM'000)	445,105	869,657	969,062	1,031,661	1,087,968
Net Tangible Assets	(RM'000)	339,607	773,242	879,657	945,183	958,726
Basic Earnings per share	(sen)	9.70	96.09	14.06	14.09	14.47
Gross Dividend per share	(sen)	2.50	11.00	9.25	9.50	10.00 *
Net Assets per share	(sen)	116.76	184.20	183.72	189.18	169.63
Net Tangible Assets per share	(sen)	89.09	163.78	166.77	173.33	149.48

REMARKS

- The figures included discontinued operations.
- 6 sen Tax Exempt Special Dividend for the financial year ended 31 December 2016 had been approved by Board of Directors.
- This Special Dividend will be paid in 3 tranches, 2 sen for each tranche. The first 2 tranches have been paid on 11 November 2016 and 17 March 2017, the last tranche will be paid on 30 June 2017.
- 2 sen Single Tier Interim Dividend had been approved by Board of Directors and will be paid on 24 July 2017.
- 2 sen Single Tier Final Dividend to be approved by shareholders at the Seventeenth Annual General Meeting.

FINANCIAL CALENDAR

Financial Year Ended	31 December 2016			
Announcement of Quarterly Results:-				
First Quarter ended 31 March 2016	31 May 2016			
Second Quarter ended 30 June 2016	29 August 2016			
Third Quarter ended 30 September 2016	29 November 2016			
Fourth Quarter ended 31 December 2016	27 February 2017			
Publishing of Audited Financial Statements	25 April 2017			
Publishing of Annual Report	28 April 2017			
Annual General Meeting	31 May 2017			